
Name	Date	
------	------	--


Circle the 2^{nd} truck from the stop sign. Draw a square around the 5^{th} truck. Draw an X on the 9^{th} truck.



Draw a triangle around the 4^{th} vehicle from the stop sign. Draw a circle around the 1^{st} vehicle. Draw a square around the 6^{th} vehicle.



Put an X on the 10^{th} horse from the stop sign. Draw a triangle around the 7^{th} horse. Draw a circle around the 3^{rd} horse. Draw a square around the 8^{th} horse



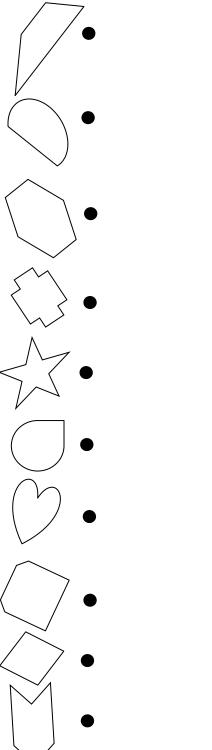


Lesson 4:

Describe the relative position of shapes using ordinal numbers.



Draw a line from the shape to the correct ordinal number, starting at the top.



_
9 th ninth
4 th fourth
6 th sixth
1 ^{s†} first
7 th seventh
3 rd third
10 th tenth
5 th fifth
8 th eighth
2 nd second

Lesson 4: Describe the relative position of shapes using ordinal numbers.

Name	Date
------	------

Listen to the directions. Start at the circle when counting.

Color the 5th shape red.

Color the 2nd shape green.

Color the 10th shape yellow.

Color the 7th shape blue.

Color the 1st shape pink.

Color the 8th shape orange.

